



SPECIFICATION DATA

DA-LITE SCREEN COMPANY, INC.

3100 North Detroit Street Post Office Box 137 Warsaw, Indiana 46581-0137 Phone: 574-267-8101 800-622-3737 Fax: 574-267-7804 Toll Free Fax: 877-325-4832 www.da-lite.com

e-mail: info@da-lite.com

SUGGESTED SPECIFICATIONS: _____ projection screen(s), _____ (H) x _____ (W), wall or

ceiling mounting type. To have black masking borders standard on flame retardant and mildew resistant fiberglass fabric, mounted on a ball bearing rigid steel spring roller. Fabric to be permanently attached to roller. To have powder coated white 21-gauge steel case with flat back design. To have heavy-duty end caps concealing roller ends with steel inner plates to support roller and provide added case strength. End caps shall form sturdy brackets for wall or ceiling installations. Bottom of screen shall be formed into pocket holding tubular metal slat. A steel pull bail shall be attached to the slat. The ends of the slat shall be protected by heavy duty plastic caps. Bumper stops shall be built into case to prevent slat wedging inside case. A 6' pull cord with plastic knob is included.

Matte White: Horizontal seam required when both dimensions exceed 10'.

Video Spectra 1.5, High Contrast Matte White and Silver Matte: Available in sizes where both dimensions do not exceed 8'.

High Power®: Available in sizes up to 9' x 12'. Horizontal seam required when both dimensions exceed 6'.

VIDEO (NTSC 4:3) FORMAT DIMENSIONS

Viewing Area		Nominal Diagonal		A - Overall Length of Case		B - Between Hanger Eyes		Approx. Ship. Wt.	
H x W	Cm	In.	Cm	In.	Cm	ln.	Cm	Lbs.	Kg
43" x 57"	109x 145	72"	183	631/8"	160	615/8"	157	33	15.0
50" x 67"	127 x 170	84"	213	731/8"	186	715/8"	182	36	16.3
60" x 80"	152 x 203	100"	254	875/16"	222	8513/16"	218	42	19.1
69" x 92"	175 x 234	120"	305	995/16"	252	9713/16"	248	50	22.7
87" x 116"	221 x 295	150"	381	1235/16"	313	12113/16"	309	58	26.3
105" x 140"	267 x 356	180"	457	1475/16"	374	14513/16"	368	69	31.3
120" x 160"	305 x 406	200"	508	1675/16"	425	16513/16"	421	74	33.6

HDTV (16:9) FORMAT DIMENSIONS

Viewing Area		Nominal Diagonal		A - Overall Length of Case		B - Between Hanger Eyes		Approx. Ship. Wt.	
HxW	Cm	ln.	Cm	In.	Cm	In.	Cm	Lbs.	Kg
45" x 80"	114 x 203	92"	234	875/16"	222	8513/16"	218	42	19.1
52" x 92"	132 x 234	106"	269	995/16"	262	9713/16"	248	49	22.2
54" x 96"	137 x 244	110"	279	1035/16"	262	10113/16"	258	51	23.1
58" x 104"	147 x 264	119"	302	1115/16"	283	10913/16"	279	55	25.0
65" x 116"	165 x 295	133"	338	1235/16"	313	12113/16"	309	62	28.1
78" x 139"	198 x 353	159"	404	1475/16"	374	14513/16"	370	69	31.3

16:10 WIDE FORMAT DIMENSIONS

10.10 WIDE I ORIGINAL DIMENSIONS										
Viewing Area		Nominal Diagonal		A - Overall Length of Case		B - Between Hanger Eyes		Approx. Ship. Wt.		
HxW	Cm	ln.	Cm	In.	Cm	ln.	Cm	Lbs.	Kg	
50" x 80"	127 x 203	94"	239	875/16"	222	8513/16"	218	49	22.2	
60" x 96"	152 x 244	113"	287	1035/16"	262	101 ¹³ / ₁₆ "	258	55	24.9	
69" x 110"	175 x 279	130"	330	1175/16"	298	115 ¹³ / ₁₆ "	294	65	29.5	
87" x 139"	221 x 353	164"	417	1475/16"	374	145 ¹³ / ₁₆ "	370	83	37.6	

SQUARE FORMAT DIMENSIONS

SUUAKE FURMAT DIMENSIUNS										
		A - Overa	•	B - Be	tween	Approx. Ship.				
Si	zes	of C	ase	Hange	er Eyes	Wt.				
HxW	Cm	ln.	Cm	ln.	Cm	Lbs.	Kg			
50" x 50"	127 x 127	53¹/ ₈ "	135	51 ⁵ /8"	131	29	13.2			
60" x 60"	152 x 152	63 ¹ / ₈ "	161	61 ⁵ /8"	157	34	15.4			
70" x 70"	178 x 178	73¹/ ₈ "	186	71 ⁵ /8"	182	38	17.2			
72" x 72"	183 x 183	75¹/8 "	191	73 ⁵ /8"	187	40	18.1			
84" x 84"	213 x 213	875/16"	222	85 ¹³ / ₁₆ "	218	44	20.0			
6' x 8'	183 x 244	995/16"	252	9713/16"	248	48	21.8			
8' x 8'	244 x 244	995/16"	252	9713/16"	248	50	22.7			
7' x 9'	213 x 274	1115/16"	283	10913/16"	279	56	25.4			
9' x 9'	274 x 274	1115/16"	283	10913/16"	279	58	26.3			
8' x 10'	244 x 305	1235/16"	313	12113/16"	309	63	28.6			
10' x 10'	305 x 305	1235/16"	313	121 ¹³ / ₁₆ "	309	65	29.5			
9' x 12'	274 x 366	1475/16"	374	14513/16"	370	71	32.2			
12' x 12'	366 x 366	1475/16"	374	14513/16"	370	79	35.8			

Overall case length dimensions $\pm 1/4$ ".

Detail dimensional drawings and installation instructions available upon request.

Specifications subject to change without notice

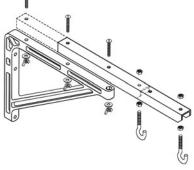
Custom formats and sizes available upon request.

WHEN ORDERING, MARK APPROPRIATE SELECTIONS: Select size from charts on the other side. Project: Select viewing surface: ☐ Matte White < ☐ High Contrast Matte White < ☐ High Power® ☐ Video Spectra 1.5 Ø Architect: ■ Silver Matte Phone: Greenguard® and Greenguard® Children and Schools Certified. Options: Contractor: Extra Drop available to lower picture area more than normal. Phone: Specify total drop at top _____ (black or white) or at bottom ____ (black or white). 13' maximum total surface Supervisor: height including picture area (12' maximum on 200D). Phone: No. 6 Wall Bracket - extends 6" non-adjustable extension brackets (75# per pair maximum) (black or white). Date: □ No. 11 Wall Bracket - 10" or 14" non-adjustable extension Revised: brackets (75# per pair maximum) (black or white). No. 23 Adjustable Wall Bracket – extends 10",14", 15³/₄", Floor Model Available. 18¹/₄", 20" or 24" (75# per pair maximum) (black or white). ☐ Floor Stand. Pull Rod - 38". ☐ Carpeted Floor Model Available (black or gray). ■ No borders (Black masking borders standard) □ Black case (white standard). CSR (Controlled Screen Return) Floating Mounting Bracket (black or white). Recommended for drywall installations. Ceiling Trim Kit. MODEL C SUGGESTED METHODS OF INSTALLATION

OPTIONAL ACCESSORIES: to provide clearance: Furnish heavy extension wall brackets to mount screen 6" from wall. To provide for keystone elimination: Furnish heavy extension wall brackets to mount screen 10" or 14" from wall or furnish heavy adjustable extension wall brackets to mount screen 10", 14", 153/4", 20" or 24" from wall.

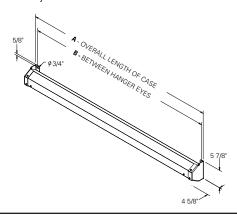
NOTE: Brackets also are used for mounting screen across a corner.

EXTENSION WALL BRACKETS (75# PER PAIR MAXIMUM)



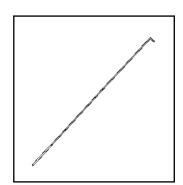
No. 23 ADJUSTABLE WALL BRACKET

Screen can be extended 10", 14", 153/4", 181/4", 20" or 24" from wall by wing nut and bolt adjustment.





No. 11 WALL BRACKET Screen can be extended 10" or 14" from wall by changing position of bracket



No. 6 WALL BRACKET Screen can be extended 6" from wall.

PULL ROD - 38"

Zinc plated rod with black plastic handle grip allows easy access to screen when mounted out of reach. Also can be used as a pointer.